GUIDE

to submitting MTA Premium Postdoctoral Research Program application

The Premium Postdoctoral Research Program application should be submitted by uploading data and attachments to the https://palyazat.mta.hu/premium_2018 website. Only those having registration in the Academy Database (AAT) can enter the website. Signing into AAT can be done on https://aat.mta.hu website.

Recommended steps for the uploading the application can be seen on the step-by-step guide below.

After each step saving is recommended. Uploading can be interrupted at any time and can be continued later. In this case after re-entering the website, the application can be reopened by clicking on the applicant's name in the "List of applications" menu.

Menu:

- 1. Data of the applicant (under "Application" main menu): Data comes from AAT. These data can be updated only on AAT website (https://aat.mta.hu).
- 2. Data of the application (under the "Application" main menu): these data should be filled in by the applicant. In some cases tooltips provide more information about the requested data. Tooltips appear when the cursor is moved above the given field.
- 3. Attachments main menu: The required attachments should be prepared using the templates of the "Download" menu. After filling in the templates, the attachments can be uploaded in the "Attachments" menu. The attachments must be uploaded in PDF format. The "Host Institution Declaration", "Applicant's Declaration" and "Budget plan" documents must be signed.
- 4. Help main menu: you can find the guides here which help the submission of the application.

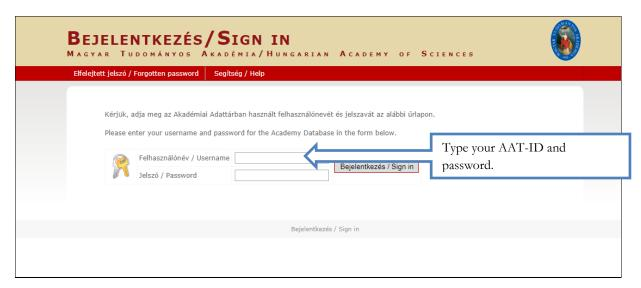
The application must be closed until the submission deadline. 16:00 CET, 28th February 2018.

Once the application is closed, the data cannot be modified.

For further information on submitting your application, please contact the Secretariat of MTA, Department of Grant Management (premium@titkarsag.mta.hu; +36 1 411 6336 (social sciences and humanities), +36 1 411 6376 (life sciences) and +36 1 411 6279, + 36 1 411 6287 (mathematics and natural sciences)).

1. Signing in to https://palyazat.mta.hu/premium 2018 website

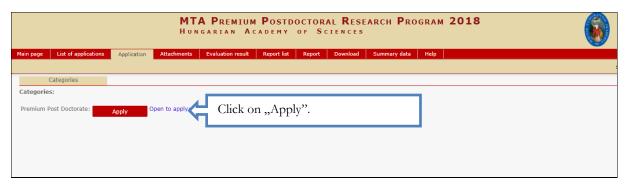






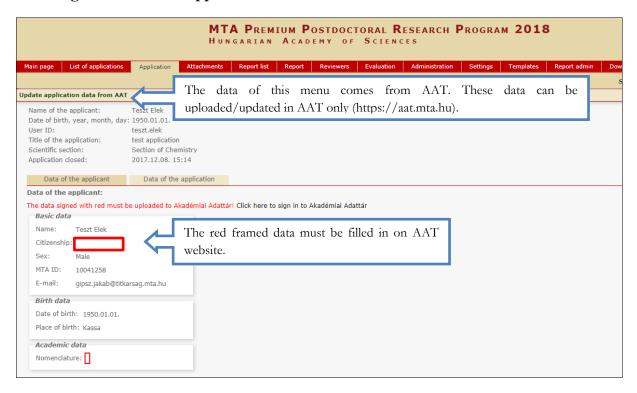
2. Starting the application







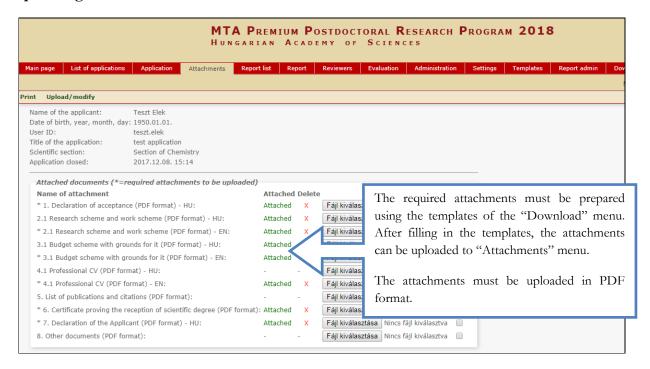
3. Filling in "Data of the applicant" menu

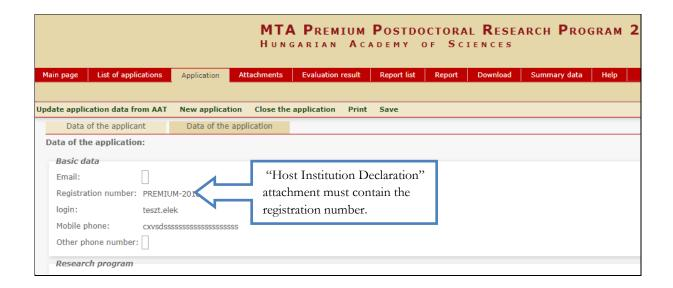


4. Filling in "Data of the application" menu



5. Uploading the attachments






6. Re-entering the website



7. Viewing/downloading application



The budget plan must be signed by the Chief Financial Officer.

In case of non-academic institutions the host institution is the MTA's Office for Research Groups Attached to Universities and Other Institutions (hereinafter referred to as MTA TKI). The Chief Financial Officer is Berzéné Pénzes Ilona. Please send the budget scheme to the berzene.ilona@tki.mta.hu email address and after receeving the signed document, upload it to the applications system.

8. Closing the application

